

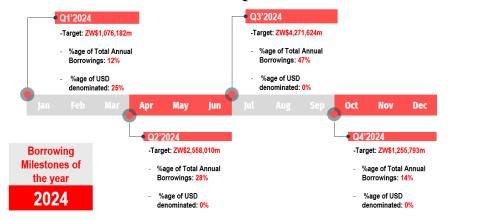
Go Beyond

## ECONOMIC AND MARKET REVIEW

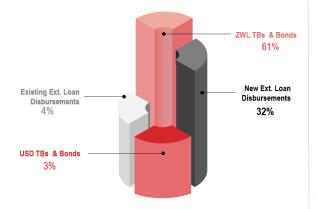
## **Economic Highlights**



#### Zimbabwe Govt 2024 Annual Borrowing Plan – ZW\$9.3trln



## 2024 Annual Borrowing Plan by Asset Type



## Analyst's Column

#### Zimbabwe Govt 2024 Annual Borrowing Plan

-Most of the Government borrowings to cover the financial gap of ZW\$9.3 trln (comprising a budget deficit of ZW\$4.3trln & Amortisation of loans amounting to ZW\$4.9trln) are going to be done during Q3'2024 where atleast 47% of the amount is targeted. Only 3% is going to be in USD while the remainder will be in ZWL.

-The borrowing plan gives insight to investors on the interest rate term structure and yield curve of the year, allowing for planning and strategizing. Given than 97% of the borrowings are in ZWL, there is need to roll out inflation and exchange rate hedging instruments to ensure uptake.

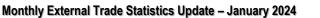
#### **Exchange Rate**

The ZWL continued to weaken against the USD during the month with the Interbank rate increasing to ZW\$14,912.83: USD1 (as at 29 February 2024) from ZW\$10,152.39: USD1 (as at 31 January 2024) against the USD. The parallel market rate is reported to have increased by 11% to ZW\$17,800 from ZW\$16,000: USD1, resulting in a reduction of the premium to 19%.

#### Inflation

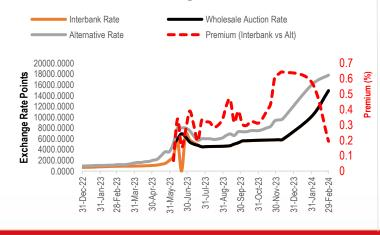
- The blended month-on-month inflation rate for February 2024, was 5.4%, shedding 1.2 percentage points on the January 2024 rate of 6.6%. The year-on-year inflation rate for the month of February 2024, was 47.6% for the month of February 2024, the CPI for Food and Non-Alcoholic Beverages had the highest contribution to the month-on-month change in index (inflation rate) of 3.5%).

- Based on the TCPL, M-o-M inflation was 177.8%, increasing from 41.9% recorded during January 2024. YTD inflation resultantly increased to 294.31% from 42% in during January 2024.



# Trade Deficit - US\$152.4m (-42.8%)





**Exchange Rate** 



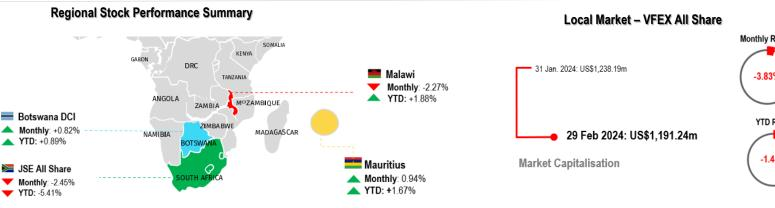




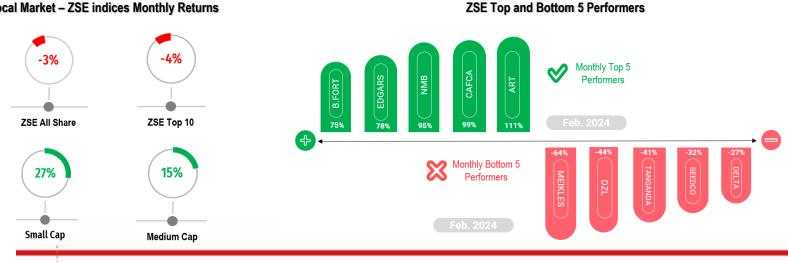
Go Beyond

## ECONOMIC AND MARKET REVIEW

## **Equities Market Update**









## Analyst's Column

#### **Regional Stock Performance**

- Regional indices started the year on a positive note recording YTD growths with the exception of the JSE which recorded a loss of 5.41%. During the month under review the Botswana DCI (+0.82%) & Mauritius Stock Exchange (+0.94%) recorded positive returns, whilst the JSE (-2.45%) & Malawi (-2.27%) exchanges recorded losses.

- During the month under review, The South African Reserve Bank (SARB) governor stated that the likelihood of cutting interest rates over the short term is very low until inflation is brought under control (to the Bank's inflation target of 4.5%). The bearish trend on the JSE will likely persist amid this development, whilst an interest rate cut would have spurred a rally on the JSE and likely increased positive returns.

#### Victoria Fall Stock Exchange (VFEX)

- VFEX All Share Index recorded a negative return during the month under review of 3.83%, translating to a negative YTD return of 1.41%.

- Market breadth generally remained thin and new listings are still expected on the VFEX. Improving liquidity may improve the upside potential of this bourse.

#### Zimbabwe Stock Exchange (ZSE)

- The ZSE All Share and ZSE Top 10 indices recorded losses of 3% and 4% respectively during the month under review. Blue Chip counters underperformed during the month. However, the Small Cap and Medium Cap counters contributed positively to the ZSE All Share performance recording returns of 27% and 15% respectively.

- The ZSE is expected to record more aggressive returns in sympathy with the prevailing liquidity.

## www.firstmutual.co.zw





## ECONOMIC AND MARKET REVIEW

## **Investment Outlook & Recommendation**





www.firstmutual.co.zw



## ECONOMIC AND MARKET REVIEW

Author	Tendaishe Gwitima
Position	Investments Analyst
E-mail	tgwitima@firstmutual.co.zw

DISCLAIMER: Whilst we have exercised the utmost caution in coming up with the research data and information in this report, we do advise potential investors to exercise caution and constant referrals given the fluid nature of macro and micro-economic dynamics both locally and abroad. First Mutual Wealth cannot be held responsible for the outcome of the financial decisions taken on the basis of the above report. The report is intended to only provide general and preliminary information to investors and shall not be construed as the basis for any investment decision or strategy. The report has been prepared by First Mutual Wealth as general information for private use of the investor to whom the report has been distributed, but it is not intended as a personal recommendation of particular financial instruments or strategies and thus it does not provide individually tailored investment advice and does not take into account the individual investor's particular financial situation, existing holdings or liabilities, investment knowledge and experience, investment objective and horizon or risk profile and preferences. The investor must particularly ensure the suitability of an investment as regards his/her financial and fiscal situation and investment objectives. The investor bears the risk of losses in connection with an investment. Before acting on any information in this publication or report, it is recommendable to consult one's financial advisor.